

951/952 STAINLESS STEEL GRATED CHANNEL



The details that make the difference.....

CLASS A STAINLESS STEEL DRAINAGE CHANNEL

Manufactured from Class A stainless steel this cutting-edge grate gives you the architectural desired look to finish off your project. Sleek lines and slimline design gives it the versatility to be used in a variety of locations swimming pool surrounds, shopping centres, pedestrian walkways and more. With its flat edgeless design this grate will give your tiles the high end finish whilst maximising the surface water drainage easily. The 952 stainless steel wedgewire is anti-slip.

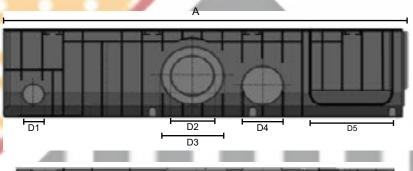


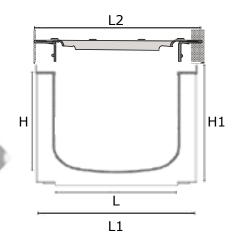


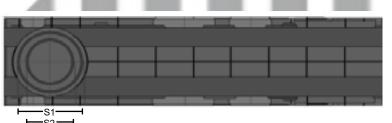












SABDRAIN 951/952															
CODE	L	Н	L1	H1	L2	Drain cm²	D1	D2	D3	D4	D5	S1	S2	Α	KG
DR95110050 DR95210050	100	50	150	80	150	280	43	-	-	40	100	110	63	1000	4.75
DR951100100 DR952100100	100	100	150	150	150	280	63	90	63	90	100	110	63	1000	5.4
DR951100150 DR952100150	100	150	150	190	150	280	63	90	63	90	100	110	63	1000	6.00
DR951150150 DR952150150	150	150	200	200	200	420	63	110	63	110	150	110	63	1000	7.00











